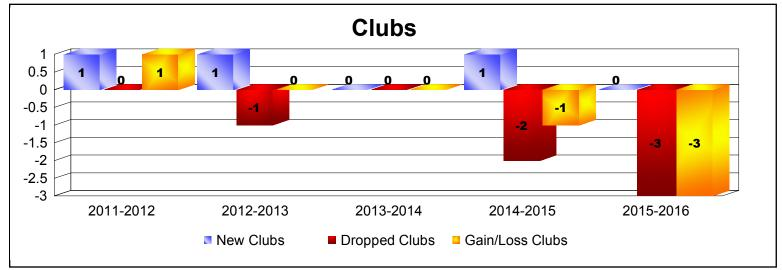
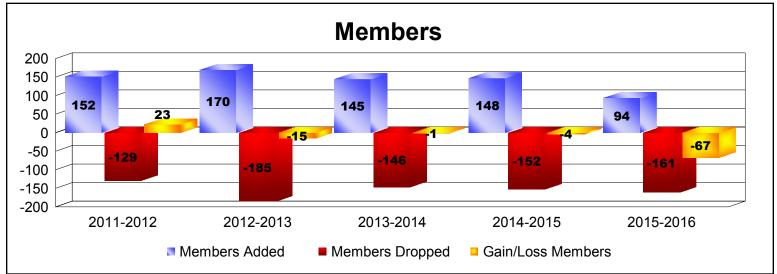
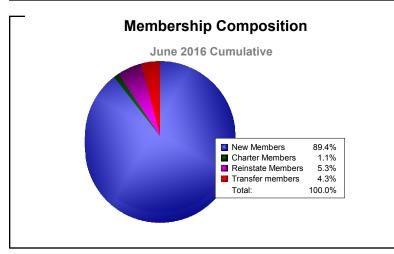
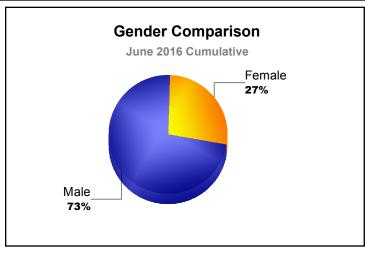
District 9 EC As of June 2016 Cumulative

Year	New Clubs	Dropped Clubs	Gain/ Loss Clubs	New Members	Charter Members	Reinstate Members	Transfer Members	Total Member Added	Total Members Dropped	Gain/ Loss Members
2011-2012	1	0	1	101	37	3	11	152	-129	23
2012-2013	1	-1	0	130	22	5	13	170	-185	-15
2013-2014	0	0	0	139	0	2	4	145	-146	-1
2014-2015	1	-2	-1	106	30	2	10	148	-152	-4
2015-2016	0	-3	-3	84	1	5	4	94	-161	-67
Average	1	-1	-1	112	18	3	8	142	-155	-13









MBR0065 Page 1 of 1 9/15/2016 10:44:20AM